

JULY

0

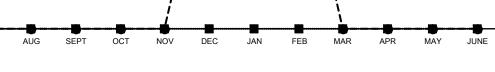
GAT MONTHLY MEMBERSHIP PROGRESS REPORT

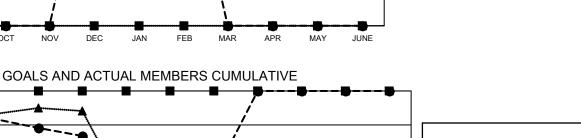
Multiple District 39

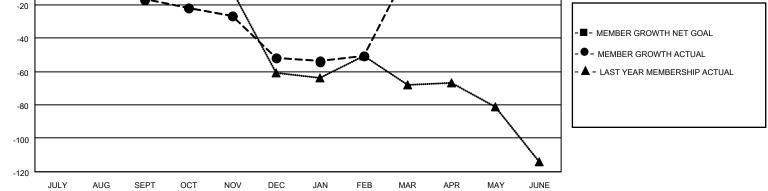
Results as of: 2/28/2021

LOCATION: IDAHO

Clubs				Members				
	RESULTS FOR 2020-2021				RESULTS FOR 2020-2021			
QUARTER	NEW CLUB GOAL	NEW CLUBS	DROPPED CLUBS	QUARTER MEME	BER GROWTH NET GOAL	MEMBER GROWTH ACTUAL	DROPPED MEMBERS ACTUA (including transfers)	
JULY/AUG/SEPT	0	0	0	JULY/AUG/SEPT	0	12	25	
OCT/NOV/DEC	0	1	0	OCT/NOV/DEC	0	45	72	
JAN/FEB/MAR	0	0	2	JAN/FEB/MAR	0	16	12	
APR/MAY/JUNE	0	0	0	APR/MAY/JUNE	0	0	0	
	GOALS			UMULATIVE				
		!				-∎- CURRENT YEAR G	DALS FOR NEW CLUBS	
		/				- ● - CURRENT YEAR A		







DROPPED CLUBS: 2	20 CLUBS OF 58 ADDED 1 OR MORE	GENDER DISTRIBUTION		
	NEW MEMBERS	MALE 775 (62.25%)		
	—	FEMALE 470 (37.75%)		
DROPPED MEMBERS				
DECEASED 14	CLICK HERE FOR CUMULATIVE	TOTAL FAMILY UNIT MEMBERS	334	
CLUB CANCELLED (MEMBERSHIP DATA			
OTHER 95		FAMILY MEMBERS PAYING HALF	171	
TOTAL 109				